## REINVESTMENT **VOLUME INDEX & QUALITY SCORE:**

ANHD believes that reinvestment benefiting low- and moderateincome New Yorkers should be substantial and in proportion to each bank's locally-held deposit base.

THE OVERALL REINVESTMENT VOLUME INDEX measures each bank's volume of reinvestment to its locally held deposits, including:

1. Community Development Reinvestment:

Community Development loans, CRA-qualified investments, and CRA-eligible grants

## 2. Core Consumer & Commercial Lending:

1-4 family loans to low- and moderate-income (LMI) borrowers, Multifamily & Small business loans in LMI tracts

THE OVERALL REINVESTMENT QUALITY SCORE measures how well the bank's lending, investments, and services reach LMI residents and neighborhoods. The quality score is an average of three scores, based on each bank's performance relative to its peers. Scores range from 0 (low) to 5 (high).

1. Service / Responsiveness: Branching, staffing, responsiveness, and innovation

2. Community Development: % of lending and investments to nonprofits, to CDC's, and for affordable housing, % of grants to neighborhood-based organizations, % of deposits to grants

**3. Core Consumer & Commercial Lending:** % of 1-4 family loans to LMI borrowers; % of small business and multifamily loans in LMI tracts

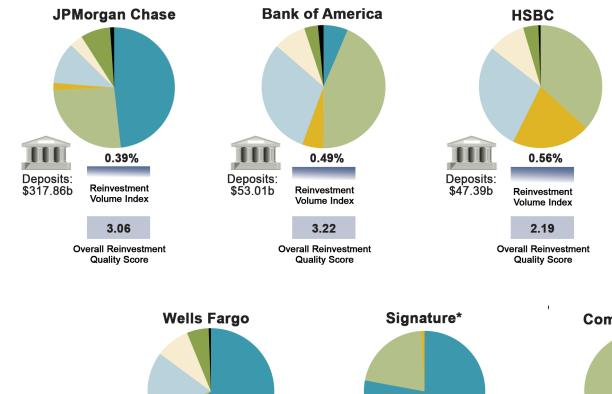
## PIE CHART KEY

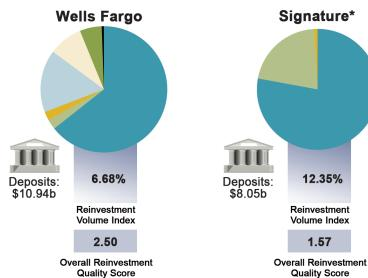


CRA-Qualified Investments
CRA-eligible grants
Community Development Lending
Multifamily Lending in LMI tracts
Home purchase loans to LMI borrowers
Refinance lending to LMI borrowers
Small business lending in LMI tracts

\*Indicates incomplete data for the bank.

	COMMERCIAL BANKS										
	JPMorgan Chase	Bank of America	НЅВС	Citibank	Capital One	TD Bank	Wells Fargo	Signature*	Popular Community Bank	M&T Bank	Valley National*
Total Deposits NYC (b)	\$317.86	\$53.01	\$47.39	\$46.76	\$19.62	\$11.11	\$10.94	\$8.05	\$2.86	\$2.30	\$1.68
Multifamily Lending in LMI tracts (m)	\$605.00	\$16.60	\$.00	\$.00	\$1275.90	\$19.14	\$470.20	\$774.63	\$28.18	\$38.32	\$.38
Community Development Lending (m)	\$328.00	\$114.00	\$96.84	\$719.46	\$176.60	\$30.38	\$18.78	\$210.34	\$32.96	\$72.87	\$22.29
Small Business Lending in LMI tracts (m)	\$23.50	\$14.37	\$54.25	\$16.85	\$10.32	\$6.72	\$16.26	\$9.15	\$.75	\$.76	\$7.13
CRA Qualified Investments (m)	\$140.00	\$80.30	\$74.60	\$279.53	\$33.80	\$93.87	\$116.88	\$.00	\$.00	\$3.95	\$.00
Home Purchase Loans to LMI borrowers (m)	\$44.81	\$22.30	\$25.86	\$37.56	\$3.62	\$1.75	\$63.70	\$.19	\$.04	\$4.82	\$1.09
Refinance Loans to LMI (m)	\$99.42	\$9.37	\$10.52	\$43.05	\$1.94	\$3.58	\$40.78	\$.00	\$.40	\$1.72	\$.34
CRA Eligible Grants in NYC (m)	\$13.56	\$3.80	\$1.53	\$8.27	\$4.07	\$1.53	\$4.13		\$.13	\$.66	
Reinvestment Volume Index	0.39%	0.49%	0.56%	2.36%	7.68%	1.41%	6.68%	12.35%	2.19%	5.36%	1.86%
Core Consumer & Commercial Lending Score	3.50	2.00	2.75	2.25	4.75	2.00	2.00	3.00	4.50	2.50	2.25
Community Development Score	2.67	3.67	2.33	2.33	3.33	3.67	4.00	0.20	1.80	3.33	0.60
Service/Responsiveness Score	3.00	4.00	1.50	3.00	2.00	2.00	1.50	1.50	4.50	3.00	1.25
Overall Reinvestment Quality Score	3.06	3.22	2.19	2.53	3.36	2.56	2.50	1.57	3.60	2.94	1.37





Deposits: \$2.86b

\$2.10	\$139.51	\$12.00	\$0.10	
\$5.71	\$17.81	\$.00	\$.59	\$2.44
\$.00	\$3.95	\$.25	\$.00	
\$6.81	\$.76	\$.00	\$2.00	\$1.57
\$4.06	\$1.78	\$.03	\$2.51	\$1.37
\$.21	\$1.29	\$.08	\$.19	
0.59%	41.01%	1.04%	2.26%	0.38%
4.00	4.00	1.00	2.25	4.00
2.33	3.67	1.00	1.80	0.00

2.75

1.58

Apple Bank

for Savings

\$4.06

\$30.00

New York

Bank

\$5.06

1.00

2.89

\$1910.08

Sovereign/

Santander

\$7.33

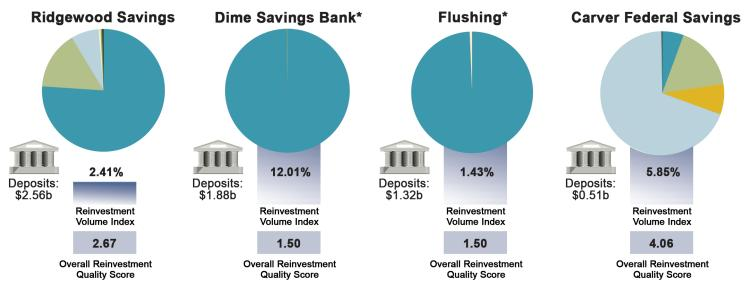
2.50

2.94

\$24.00

Community

Sove	neign/Santander	Com Deposits: \$5.06b	New York munity Bank 41.01% Reinvestment Volume Index	A for Deposits: \$4.06b	pple Bank or Savings
	2.94	2.94	2.89		1.58
	Overall Reinvestment Quality Score	Ov	verall Reinvestment Quality Score	O	verall Reinvestment Quality Score



SAVINGS BANKS

Emigrant

Savings\*

\$3.03

\$6.21

2.00

2.00

Astoria

Federal

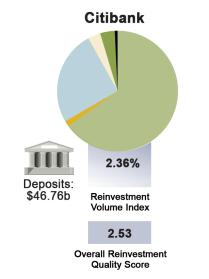
Savings

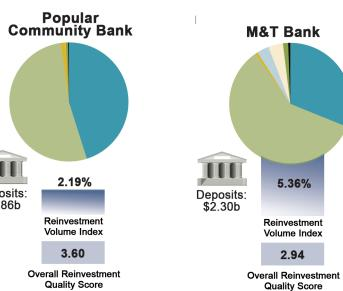
\$3.97

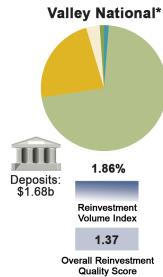
\$84.38

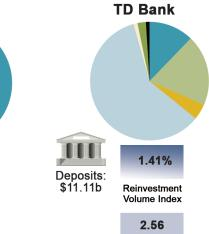
1.50

1.85









**Capital One** 

7.68%

Reinvestment

3.36

**Overall Reinvestment** 

Quality Score

Volume Index

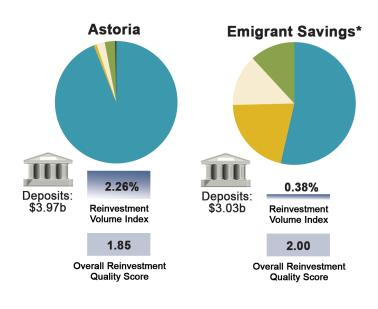
JIII

Deposits: \$19.62b

**Overall Reinvestment** Quality Score

٢S	S					
	Ridgewood Savings	Dime Savings Bank*	Flushing*	Carver Federal Savings		
	\$2.56	\$1.88	\$1.32	\$.51		
	\$47.00	\$225.38	\$18.78	\$1.68		
	\$9.50			\$5.07		
	\$.00	\$.00	\$.00	\$2.42		
	\$4.50			\$20.75		
	\$.35	\$.00	\$.13	\$.00		
	\$.29	\$.31	\$.00	\$.00		
	\$.17			\$.05		
	2.41%	12.01%	1.43%	5.85%		
	×					

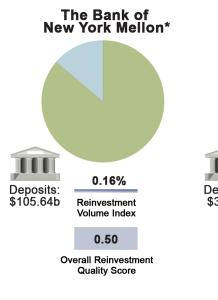
2.67	1.50	1.50	4.06
3.00	1.50	1.50	4.50
3.67	0.00	0.00	2.67
1.33	3.00	3.00	5.00

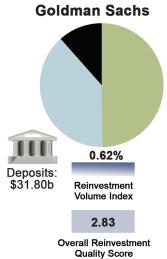


Overall	Rei	nves
Qua	ality	Scol

WHOLESALE BANKS					
The Bank of NY Mellon*	Goldman Sachs	Deutsche Bank	Morgan Stanley		
\$105.64	\$31.80	\$19.29	\$6.61		
\$144.00	\$97.61	\$22.90	\$102.00		
\$23.00	\$75.84	\$11.00	\$110.28		
	\$22.64	\$4.70	\$7.05		
0.16%	0.62%	0.20%	3.32%		

(Not applicable)				
0.00	3.67	2.00	2.17	
1.00	2.00	4.00	4.00	
0.50	2.83	3.00	3.08	





**Deutsche Bank** 



3.00

Overall Reinvestment

Quality Score

**Morgan Stanley** 



Reinvestment Volume Index

3.08

**Overall Reinvestment** Quality Score

